

# NEW BUTTERFLY iQ+

Ultrasound reinvented again, for you.

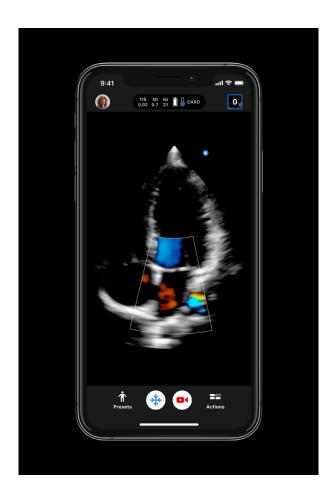
Starting at £1,699 + membership.



# Power meets performance.

- Innovative low-noise, low power consumption semiconductor process.
- Optimised electronics with new, powerefficient FPGA.
- Patented on-chip digital microbeamforming enabling 15% faster frame rates and 60% faster pulse repetition frequency.
- 1.75D array beamforming for 85% reduction in elevation beam width.





# MORE CLARITY

15% faster frame rates.

With faster frame rates, you have the clarity you need to get important insights quickly.

60% faster pulse repetition frequency.

Drawing from the power of the world's only Ultrasound-on-Chip™ technology, the iQ+ delivers sharp, fast imaging that makes a difference to you and your patients.

This all brings you true-to-form colour flow, faster cardiac imaging with sharp resolution, crisp and clear lung imaging and ultra-fast bladder volume calculations.



## + MORE CONTROL

## New Needle Viz™ technology.

Designed to help detect needles with ease, Needle Viz<sup>™</sup> technology helps give you the control you need while performing intricate in-plane guided procedures.

## Smaller probe design.

With a 15% smaller probe head design and a 10% shorter probe, we've designed iQ+ to give you even better access through the ribs and around curved surfaces.

# MORE DURABILITY

With military-grade testing, Butterfly iQ+ can withstand 1.20m drops, a 100G shock pulse, and your toughest shifts. iQ+ has been tested above industry standards and is IP67 compliant to protect against dust and water.\* Engineered to tackle your busy shifts and tough environments, the new replaceable, stomp-and compression-tested cable makes it simpler to use the probe with multiple devices.





# MORE POWER

Butterfly iQ+ is optimised for more efficient battery usage and better thermal performance, helping you do your best work for longer.

20% Longer battery life.

**2x** Continuous run time on select presets.

## An entire ultrasound system, in your hand.

The beauty is that everything is in one place. Capture images from the app, pull patient information from your worklist and send studies to the secure Butterfly Cloud within seconds. Want to send studies to your PACS? No problem, we do that too.

All your work, any time, anywhere. Butterfly lets you organise, search and access your studies from your mobile or desktop. Easy to share, easy to learn and built securely for collaboration.



## Secure and safe. GDPR ready.



### Protected at rest.

Your data is AES 256-bit encrypted; in the Butterfly Cloud and on the Butterfly iQ app.

### Protected in transit.

Data in transit from the Butterfly iQ app to the Butterfly Cloud is protected by HTTPS, TLS 1.2 encryption.

## Monitored and secure.

SOC II certification ensures access to your data is tightly monitored and secured.

Clinical Gallery 5

## 20 presets, 4 modes, 1 probe.

### **Presets**

Abdomen

Abdomen Deep

Aorta & Gallbladder

Bladder

Cardiac

Cardiac Deep

**FAST** 

Lung

**MSK** 

**MSK Soft Tissue** 

Nerve

**OB/GYN** 

**Ophthalmic** 

**Pediatric Abdomen** 

**Pediatric Cardiac** 

Pediatric Lung

Small Organ

**Vascular Access** 

Vascular: Carotid

Vascular: Deep Vein

## Modes

B-Mode

M-Mode

**Colour Doppler** 

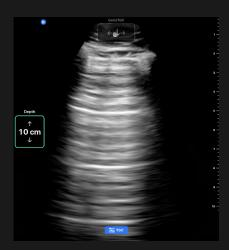
**Power Doppler** 



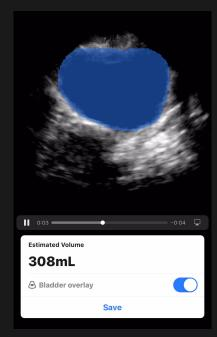
Cardiac Colour Doppler shows true-to-form colour flow dynamics.



New Needle Viz™ technology helps you locate your needle during in-plane guided procedures.



Sharp lung imaging for demonstration of crisp A lines, B lines and pleural surface irregularities.



Built-in bladder scanner for volume

Specs 6

## **Hardware**

Anodised Aluminum Probe Body, Dust- and Water-Resistant (IP67\*)

## **Dimensions**

163 x 56 x 35 mm (6.4 x 2.2 x 1.4 in.)

## Weight

309 grams (.68 lbs)

## Cable length

Lightning: 1.5 metres (4.92 feet) USB-C: 1.5 metres (4.92 feet)

## Ultrasound-on-Chip™

2D array, 9,000 micro-machined sensors

## **Battery**

2600 mAh Lithium Ion Battery **Life:** 144 minutes on average (≥ 2 continuous hours)

**Recharge time:** 5 hours (for full recharge)

## Wireless charging

Qi-compatible

## **Imaging**

### Modes

M-mode, B-mode, Colour Doppler, Power Doppler

#### Measurements and annotations

Linear measurements (max of 4)
Ellipse measurement (max of 1)
Text labels (create your own or choose from 80+ preset-specific labels)

## Min/max scan depth

1cm / 30cm

#### **Tools**

Midline marker

### Controls

Gain

TGC (near, mid, far)

Depth

## Compatibility

Check software and hardware compatibility list at butterflynetwork.com/specs.



tel. kom.: +48 501 569 056

tel. kom.: +48 502 065 608

biuro@grupamedyczna.pl

www.grupamedyczna.pl